

PANTERA** POOL PUMP

Extra large hair and lint pot with see through lid		
g .		
Self lubricating lint pot O-ring		
Elevated motor foot		
Stainless steel motor shaft		
Self aligning barrel unions		
Corrosion proof plastic yoke and		

FEATURES & BENEFITS

5 levels of corrosion resistance

Standard industry practice to protect pool pump motors from water ingress is normally only on two levels, a mechanical seal and flinger shaft sleeve. With over 30 years experience selling into the pool industry, we know the more protection you give the motor, the better off you are and that's why we build five levels of motor protection into the Pantera range of pool pumps.

Elevated motor foot

Incorporating an elevated mount into the pump design keeps moisture well away from the motor.

Stainless steel motor shaft

A 5/8" 316 Stainless Steel shaft extends the life of the pump shaft by utilising corrosion resistant stainless steel.

Shaft Sleeve

A nylon shaft sleeve incorporating a flinger, adds additional water ingress protection whilst providing double insulation to the water circuit,

Mechanical Seal

A heavy-duty 3/4" 316 Stainless Steel mechanical seal (on all models) provides extended life and longer intervals between servicing.

Plastic Yoke and Lip-Seal

The new wet end design integrates a moulded end-shield cover and lip seal, protecting the motor from water damage.

Extra large hair and lint pot with see through lid

The hair and lint pot stops large particles from blocking the pump waterways. Having a larger than average lint pot means less time cleaning. By manufacturing the lint pot with a clear lid, it only takes a few seconds to check whether or not it is full.

Low friction lint pot O-ring

Having a low friction self-lubricated O-ring on the lint pot means you only need to tighten the lid by hand. No tools are necessary and because you only tighten by hand, removing the lid is also a simple task.


Self aligning barrel unions

Onga's unique 5 degree self-aligning barrel unions make pipework connection a breeze.

Electrical approvals

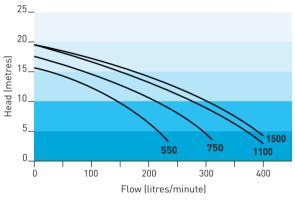
Rest easy knowing your Pantera pool pump has passed the Australian Standard AS/NZS 60335.2.41 for safety and is approved for installation within the wetted zone of the pool area.







PUMP PERFORMANCE CHART



OPERATING CONDITIONS

Suitable for pumping clean non-aggressive liquids without solids or fibres in suspension.

Fluid:	Water
Maximum working pressure:	295 kPa
Water (Swim Pool) temp range:	5°C-45°C
Ambient temperature:	55°C maximum

Pipe Fittings: Barrel unions to fit 40mm Australian Standard pipe (50mm with pipe coupling).

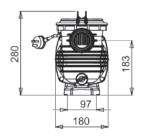
MOTOR

Type:	TEFC 2 pole continuously rated
Nominal speed:	2800 rpm
IP rating:	IPX5
Insulation class:	Class F
Thermal overload:	On-winding auto reset
Frequency:	50Hz
Voltage:	230-240V
Bearing type:	Deep groove ball bearing with double contact lip seal

MODEL DATA

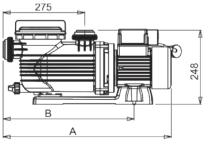
Pump Model	Motor Kw Nominal		Phase	Full Load Current	Locked Rotor Current	Capacitor mfd	Sound Power Level	Supply Cord Length	Net Weight	Packed Weight	Carton Dimensions L x W x H
	kW(hp)			(A)	(A)		dBA*	(m)	(kg)	(kg)	(mm)
PPP-550-1P	0.55(3/4)	230-240V	′ 1	2.9A	17A	20	62	2	12.5	14	660 x 240 x 305
PPP-750-1P	0.75(1)	230-240V	[′] 1	3.9A	17A	20	66	2	12.5	14	660 x 240 x 305
PPP-1100-1P	1.0 (11/4)	230-240V	[′] 1	5.0A	21A	25	65	2	13.5	15	660 x 240 x 305
PPP-1500-1P	1.2 (11/2)	230-240V	′ 1	6.1A	21A	25	66	2	13.5	15	660 x 240 x 305

^{*} dB(A) @ 1 metre



DIMENSION TABLE MATERIALS

Pump		
Model		
PPP-550-1P	565	428
PPP-750-1P	565	428
PPP-1100-1P	602	465
PPP-1500-1P	602	465



Component	Material
Pump casing:	20% Glass filled ABS
Impeller:	20% Glass filled ABS
Baffle:	20% Glass filled ABS
Diffuser:	20% Glass filled ABS
Yoke:	20% Glass filled ABS
Drain cap:	Polypropylene
Shaft sleeve:	Nylon
Motor shaft:	316 series stainless steel
End shield:	Cast iron
Hair and lint pot O-ring:	Nitrile with Teflon
Casing O-ring:	Nitrile
Barrel union 0-ring:	Nitrile
Barrel union:	ABS
Hair and lint pot lid:	Polycarbonate
Cord/Plug:	H07RNF 3G 1.0mm
Mechanical seal:	3/4" Carbon Ceramic. Nitrile Bellows. 316 SS Spring.

PANTERATM POOL PUMP









AVAILABLE FROM:

Head Office

Pentair AU/NZ: 1-21 Monash Drive, Dandenong South, Vic 3175

Australia

National Customer Service: Phone: 1300 137 344

Fax: 1800 006 688
National Dealer Locator: Phone: 1800 664 266

Email: au.sales@pentair.com Web: www.pentair.com.au





Display, publication, modification or distribution is strictly prohibited without the prior written permission of Pentair Water Ptv Ltd.

Disclaimer: Every endeavour has been made to publish the correct details in this publication. No responsibility will be taken for errors, omissions or changes in product specifications. Pentair reserves the right to change specifications.

Distributed By:

